Decay Resistance and Bonding Properties of Structural Flakeboard



Todd F. Shupe,
Associate Professor
School of Renewable Natural Resources
Louisiana State University Agricultural Center

Chung Y. Hse
Principal Wood Scientist
Southern Research Station
USDA Forest Service









Objectives

• Evaluate the decay resistance, internal bond, linear expansion, and thickness swell of flakeboard made from furnishes consisting of either (a) mixed U.S. southern hardwood, (b) untreated southern pine (*Pinus* sp.), and (c) recycled CCA-treated southern pine

Objectives

• Evaluate the effect of a co-reacted soy-flour resin on panel properties.

Furnish

- (1) Recycled CCA-treated SYP wood
- (2) Mixed hardwood
- (3) Untreated SYP

Resins

- Commercial PF (4.5%) (recycled CCA panels)
- Commercial PF (4.5%) with and a laboratory prepared resin consisting of coreacted soy-flour and PF resin were used, which included 30% substitution of phenol with soy flour in the resin system (mixed hardwood and untreated SYP panels)

Methods

- Mechanical and physical testing was performed in accordance with ASTM D1037-93 (ASTM 1993).
- Testing for brown rot (*Gloeophyllum* trabeum, ATCC 11539) and white rot (*Trametes versicolor*, ATCC 42462) in accordance with AWPA E10-91 (AWPA 2000).

Group	Virgin Wood (%)	Recycled CCA- Treated Wood (%)				
1	0	100				
2	25	75				
3	50	50				
4	75	25				
5	100	0				
6	Pine sapwood (for decay tests only)					
7	Pine guard rail (for decay tests only)					

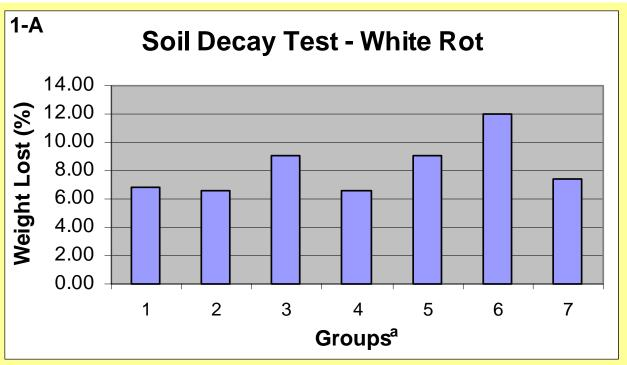
Group	MC (%)	Density (pcf)	IB (psi)	IB odvps (psi)	
1	7.8	47.0	84.8	48.6	
2	7.6	48.4	65.1	34.9	
3	7.3	47.5	74.4	44.4	
4	7.6	46.4	72.2	33.0	
5	7.1	49.5	89.3	55.7	

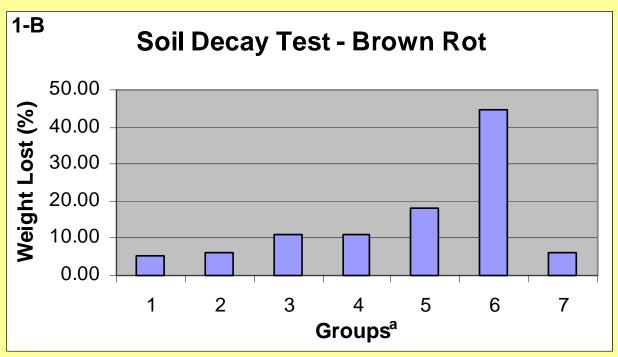
Group	ODVPS LD	ODVPS TS	WA
	(%)	(%)	(%)
1	0.0032	26.2	103
2	0.0031	28.4	100
3	0.0020	31.3	94
4	0.0026	33.2	98
5	0.0027	32.0	99

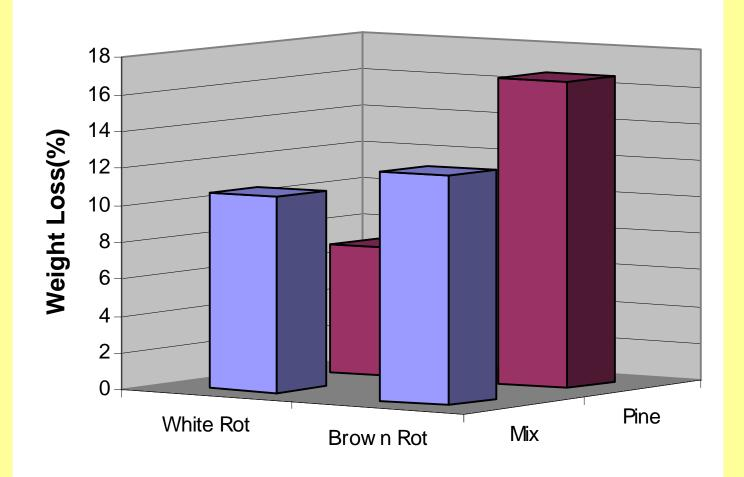
Group	Furnish/Resin	MC	Density	IB (psi)		LE		TS	
	Turinsii/ Kesiii	(%)	(pcf)			(%)		(%)	
				PT (min.)		PT (min.)		PT (min.)	
	Pine Flakeboard			3.5	5.0	3.5	5.0	3.5	5.0
8	Soy/PF I	7.7	47.1	72.0	82.5	0.493	0.489	36.3	36.8
9	Soy/PF II	7.5	47.5	73.3	88.7	0.472	0.450	35.3	33.9
10	PF Resin (face) ³	7.6	47.5	46.6	58.7	0.537	0.545	35.9	37.6
11	PF Resin (core) ⁴	7.6	46.7	74.8	80.2	0.480	0.416	33.8	31.9

PT = Press Time

Group	Furnish/Resin	MC (%)	Density (pcf)	IB (psi)		LE (%)		TS (%)	
	Hardwood Mix			PT (1	PT (min.) PT (min.)		min.)	PT (min.)	
12	Soy/PF-1	7.8	47.0	107	132	0.591	0.625	30.5	30.7
13	Soy/PF II	7.6	47.3	107	116	0.572	0.569	32.1	30.9
14	PF Resin (face) ³	7.6	47.3	76	103	0.546	0.527	25.9	25.7
15	PF Resin (core) ⁴	7.7	46.7	94	117	0.559	.0559	30.5	29.6







Conclusions

- Mechanical and physical properties do not substantially decrease with as much as 50 percent treated material in the furnish of the panels.
- Tests on the panels bonded with co-reacted soy flour PF indicated that 30% substitution of phenol with soy flour in the resin system did not appreciably promote decay or reduce IB strength.

Conclusions

• As expected, the weight loss of the recycled CCA-panels was highest for those panels with lower amounts of treated wood in the furnish.

