## Global Trade of Wood and Paper Products

By Ed Pepke Forest Products Marketing Specialist UNECE/FAO Timber Section, Geneva, Switzerland With statistical preparation by Jyri Hietala University of Helsinki, Finland





## **Subjects**

I. Overview of developments II. Global forest products market trends III. Trade flow trends IV. Market drivers V. Future prospects VI. Questions and discussion






Acknowledgements

- SWST, especially Dr. Jim Bowyer
- Jyri Hietala, statistical preparations
- Reviewers in UNECE/FAO Timber Section, Geneva





## Main sources of information



- UNECE/FAO *Forest Products Annual Market Review, 2007-2008*
- UNECE/FAO TIMBER database
- FAO Statistics
- State of Europe's Forests 2007 by Ministerial Conference for the Protection of Forests in Europe/UNECE/FAO
- *State of the World's Forests 2007,* FAO
- UN Comtrade validated by European Forest Inst.





# I. Overview of developments



# Globalization of forest products trade

- Increasing affecting local economies, governments and organizations
- Positive for consumers
- Negative for importing countries' manufacturing





## Products covered

- Roundwood
  - Industrial roundwood
  - Wood fuel
- Sawnwood (lumber), panels
- Pulp and paper
- Value-added products





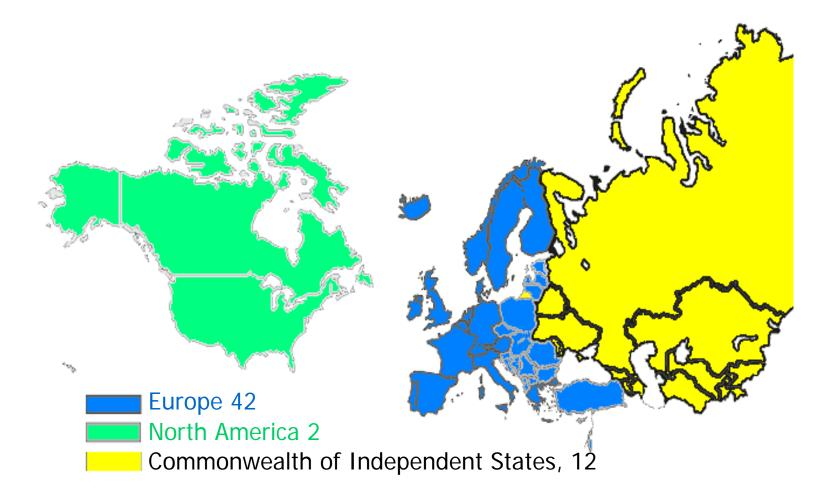
## Global, with emphasis on major trade

- North America (Canada and US)
- Latin America (Central and South America only, focus on Chile)
- Europe
- CIS (mainly Russian Federation)
- Asia (mainly China)





## UN Economic Commission for Europe region





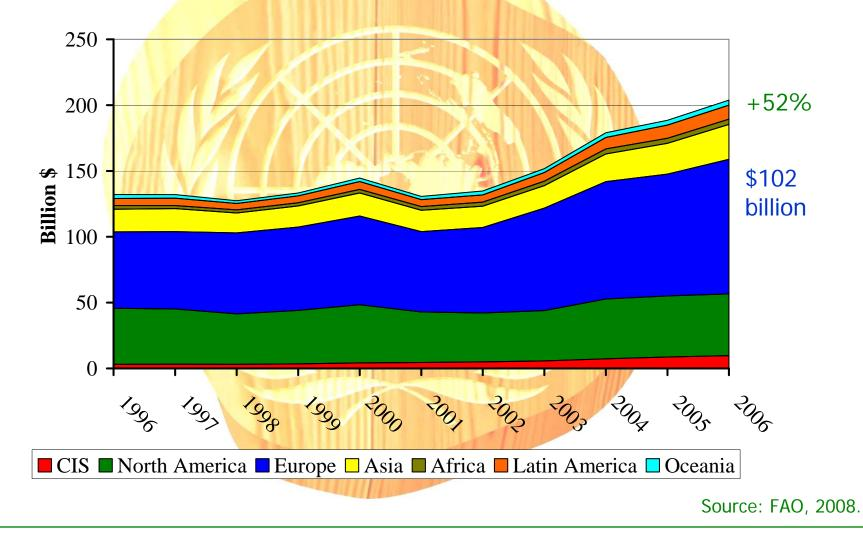








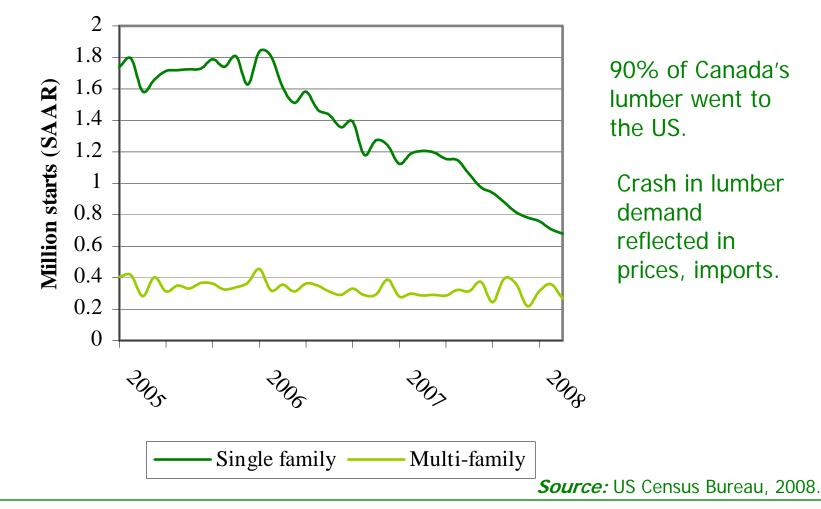
#### **Export Value of Wood and Paper Products**







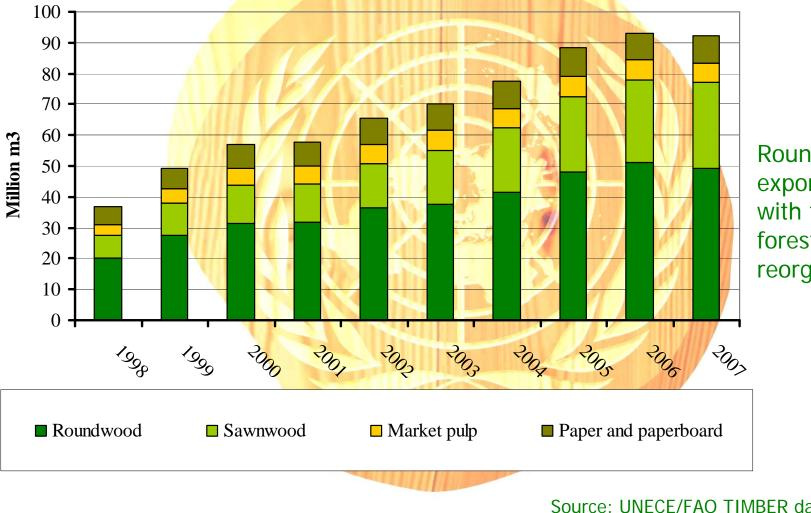
#### N. America's dramatic downturn – US housing starts







#### Russian wood and paper exports



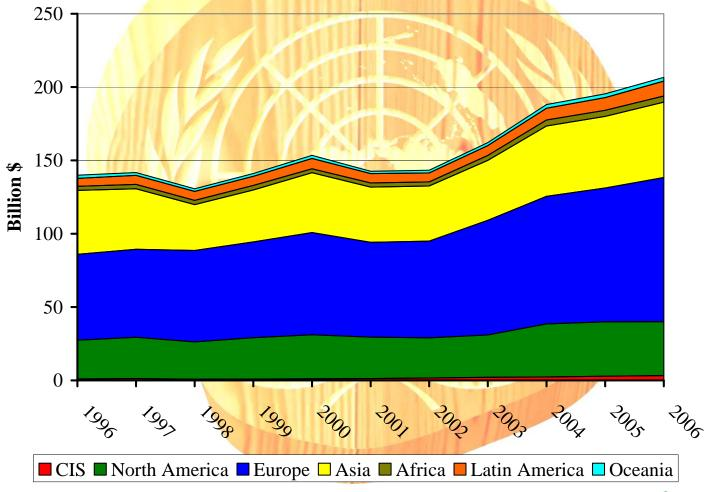
Roundwood exports falling with taxes, forest sector reorganization

Source: UNECE/FAO TIMBER database, 2008.





#### Import Value of Wood and Paper Products

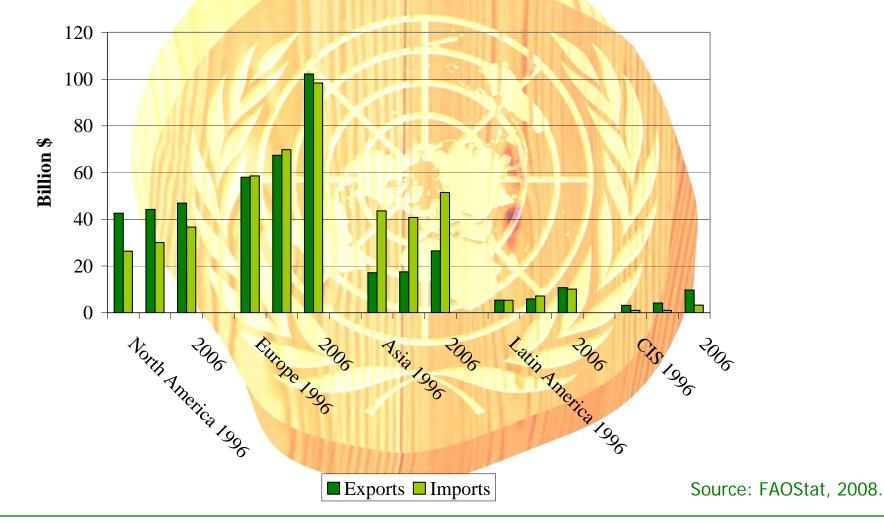


Source: FAOStat, 2008.





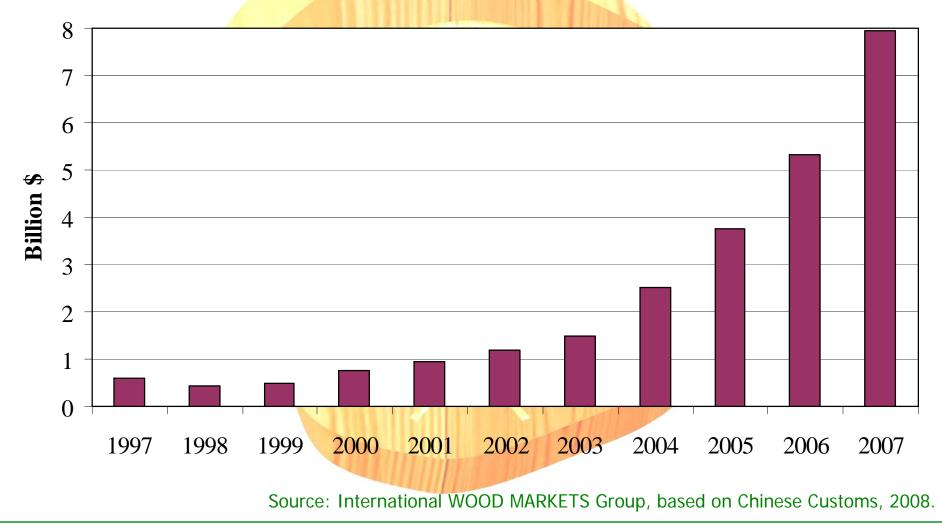
#### Trade Value Development by Major Region







#### China's Wood and Paper Products Exports







#### China's Wood and Non-Wood Furniture Exports

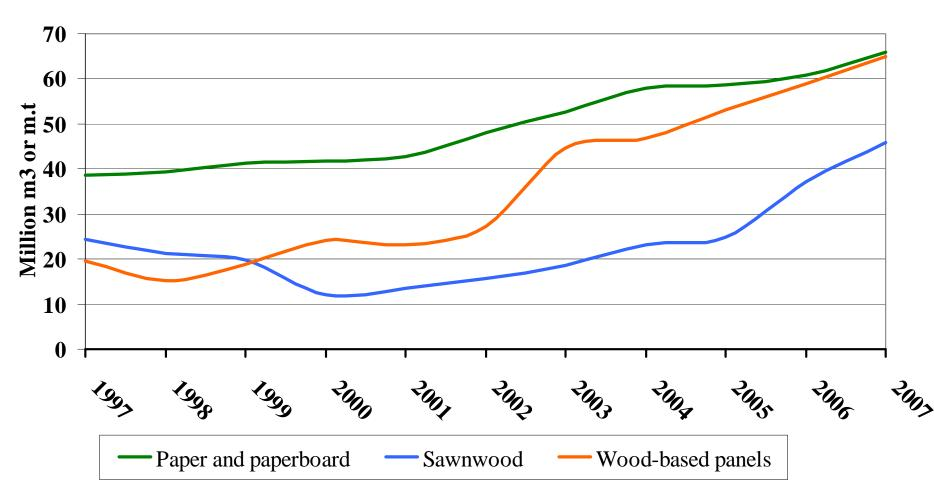


Source: IBISWorld, 2008, and Tan, X. et al., 2007.





#### **China's Forest Products Consumption**

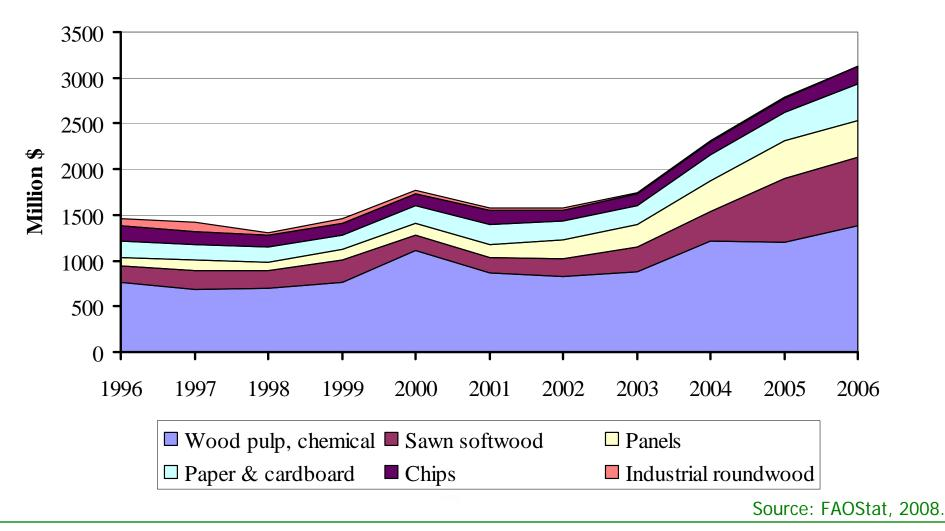


Sources: FAOSTAT, 2008 and Tan, X. et al., 2007.





#### Chile's Exports of Wood and Paper Products







### Chile's sawn softwood export destinations, 2006

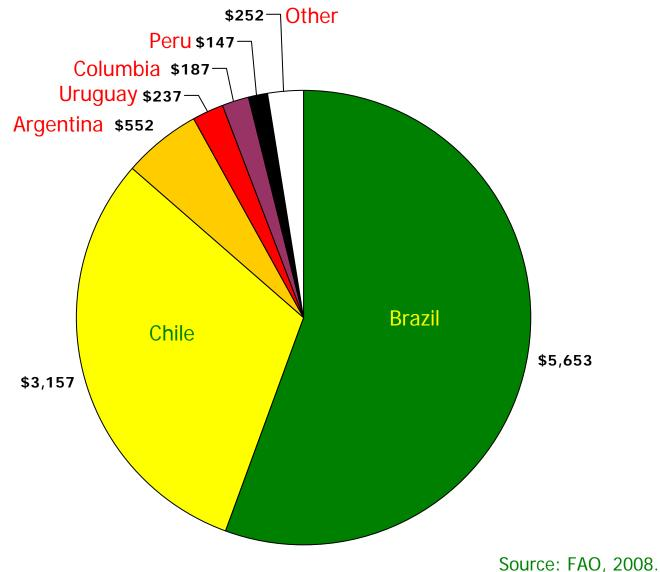
- USA, \$1.6 billion
- Mexico, \$1.0 billion
- Japan, \$493 million
- Spain, \$261 million
- United Arab Emirates, \$200 million
- China, \$159 million
- 40 other countries

Source: UN Comtrade, FAO, 2008.





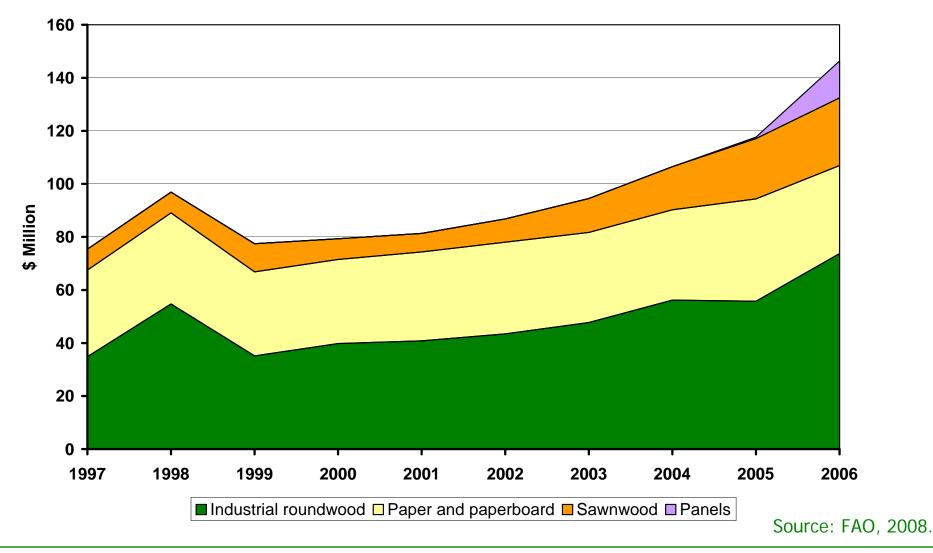








### Uruguay exports increasingly roundwood





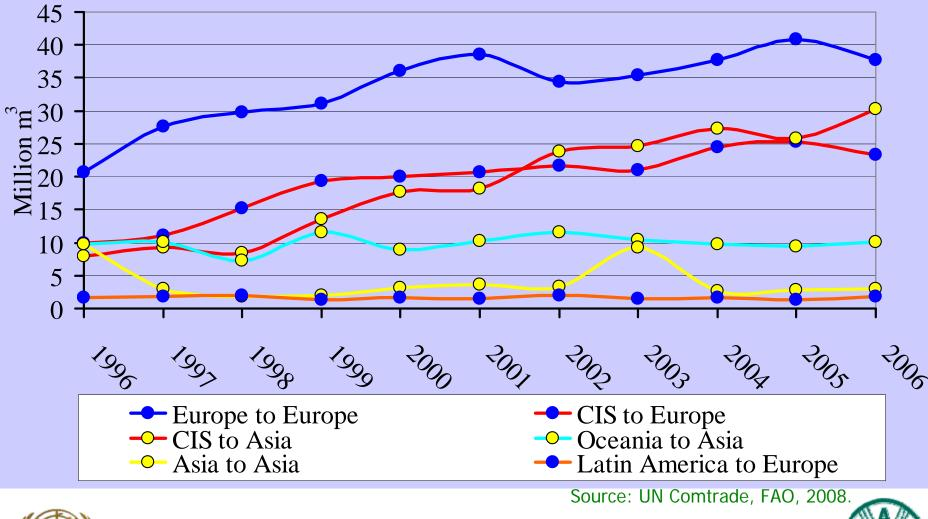








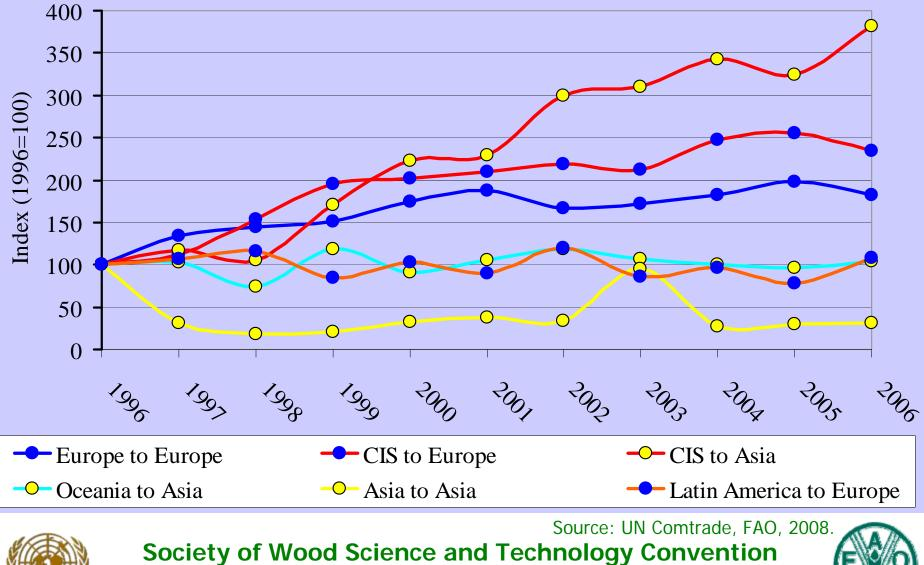
### Industrial Roundwood Trade Flows







### Industrial Roundwood Trade Flows



10-12 November 2008, Concepción, Chile

### IV. Market drivers

- Socio-economic factors
- Currency rate variations
- Green building programs
- Public procurement
- Social responsibility
- Climate change
- Deforestation and afforestation
- Alternative demands on forests





### V. Future prospects

- Wood-based energy
- Promotion of wood and paper products as sustainable, recyclable materials
- Continued growth of forest products markets
- Greater harvests, trade, recovery
- More R & D











Ed Pepke Forest Products Marketing Specialist UNECE/FAO Timber Section 448 Palais des Nations CH-1211 Geneva 10, Switzerland Tel. +41 22 917 2872 Fax +41 22 917 0041 www.unece.org/timber Ed.Pepke@unece.org



