# A review of the European particleboard market

October 8th, 2003

UNECE, Geneva.

John Guerin, Ph.D.
General Manager
Weyerhaeuser Darbo SAS
France



### Format of today's presentation

- Who is Weyerhaeuser?
- Wood based Panels (General)
- Particleboard
  - Overview
  - Demand / Capacity Analysis for Panels
  - Evolution of Capacity
  - Country Review
  - Demand Side
  - Costs and Prices and Exchange Rates?
- The Future ?



# Weyerhaeuser Company

- 6 Particleboard facilities = 1,623,090 m³
- **❖** 5 MDF facilities = 1,180,090 m<sup>3</sup>
- **♦ 10 OSB facilities = 3,583,865 m³**
- **\*** 16 Plywood facilities = 2,538,953 m<sup>3</sup>

Total production = 8.9 million m<sup>3</sup>



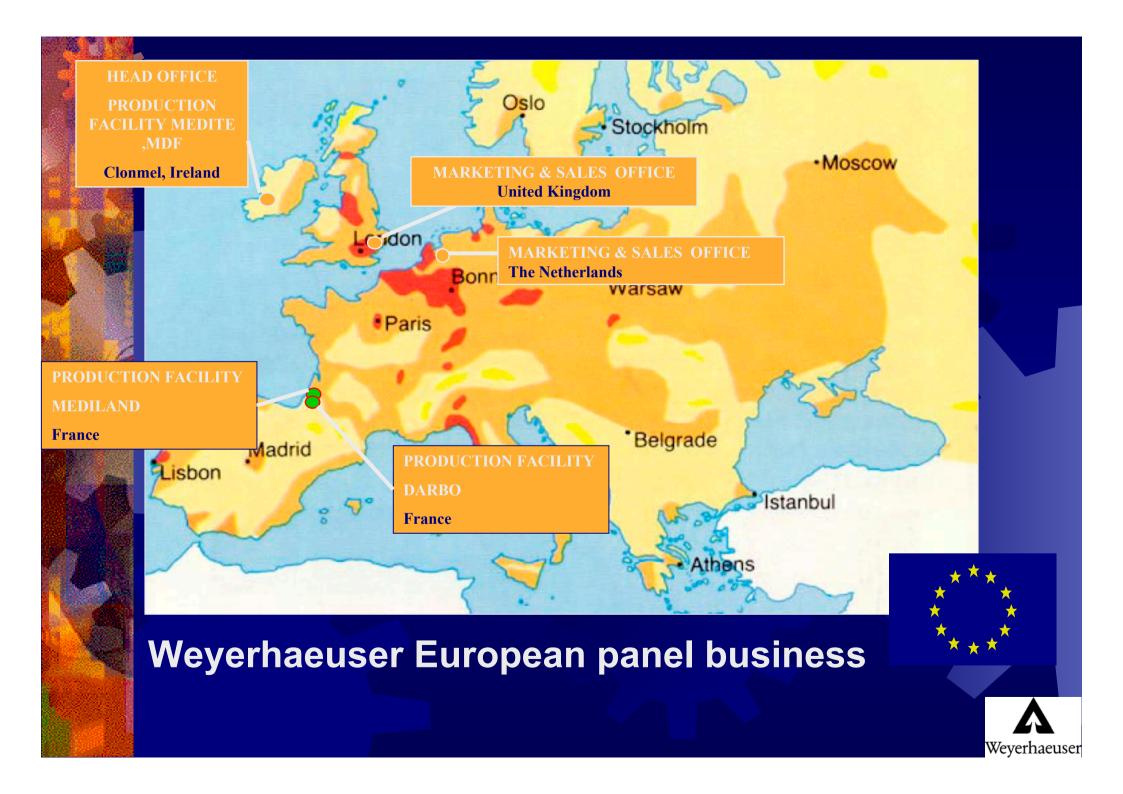
### Weyerhaeuser European operations comprise of:

Medite MDF a 400,000 m³ MDF plant in Ireland.

Mediland MDF, a 170,000 m³ MDF plant, south west France.

Darbo particleboard, a 500,000 m³ plant, south west
 France





# **OUR PRODUCTS IN EUROPE**

The 3 core elements of our business are



Medite MDF



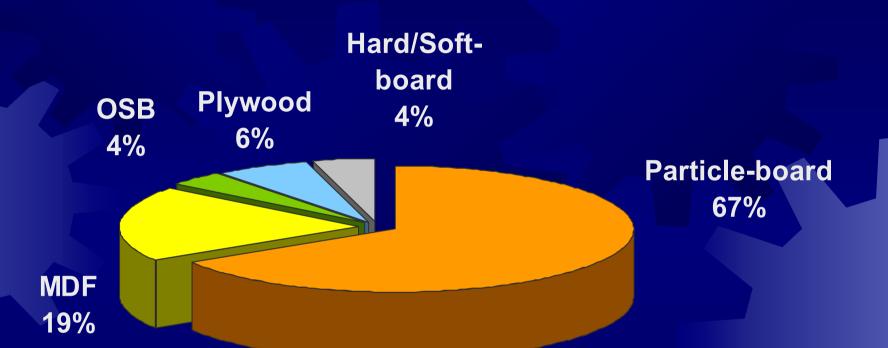
Mediland MDF



**Darbo Particleboard** 



### **Wood-based Panels in Europe 2002**

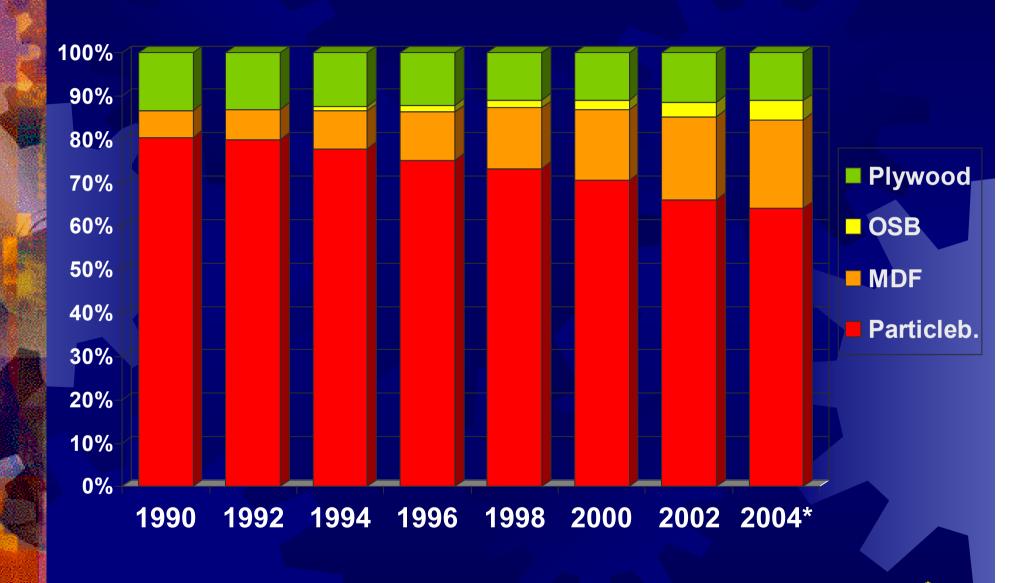


total 54.2 million m<sup>3</sup> (+2%)



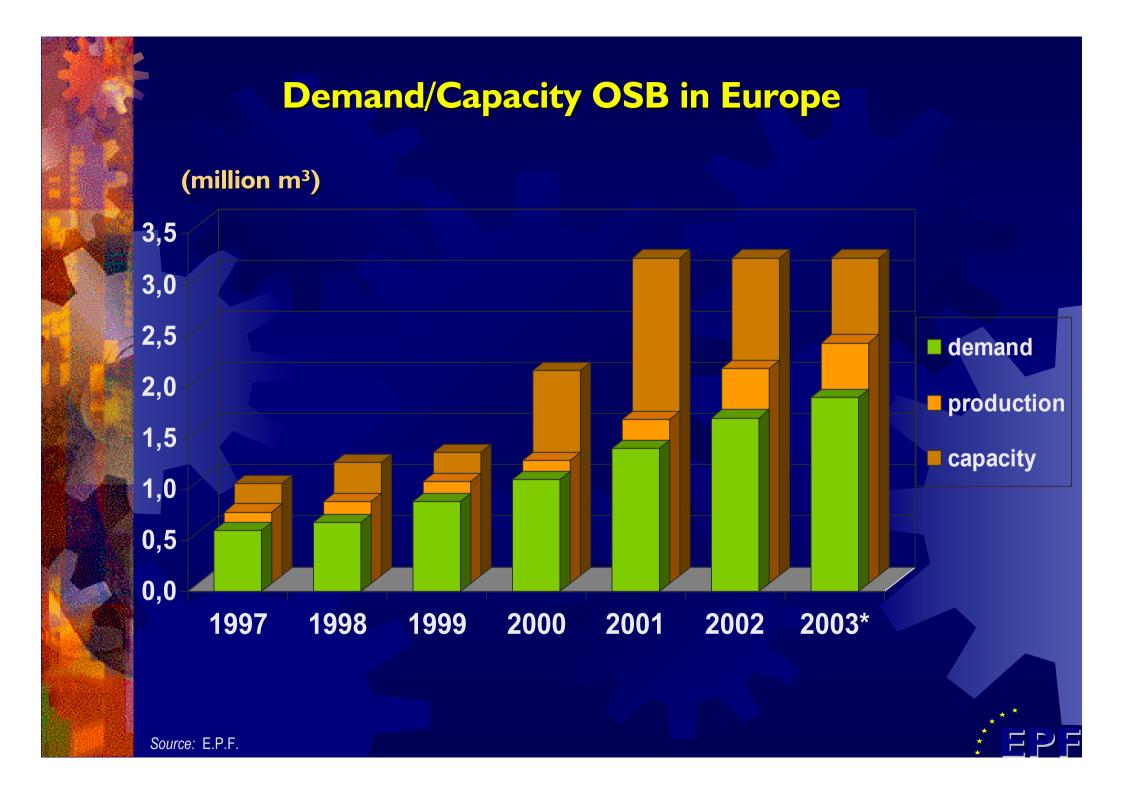
### **Evolution Wood-Based Panels Consumption Europe** Plywood OSB MDF Particleb. 2002 2004\* Source: E.P.F.

### **Evolution Wood-Based Panels Consumption Europe**

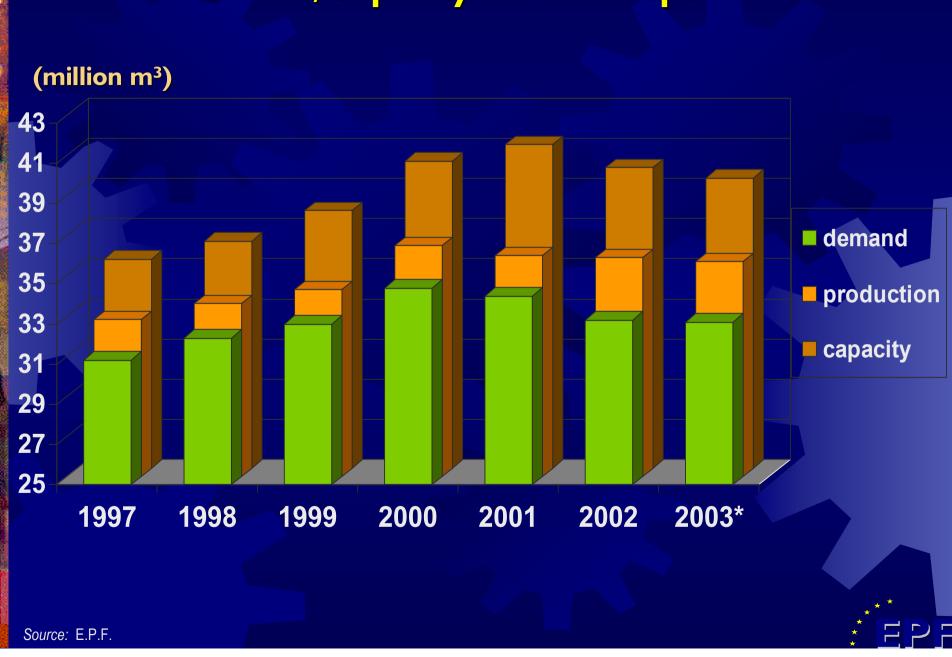


Source: E.P.F.

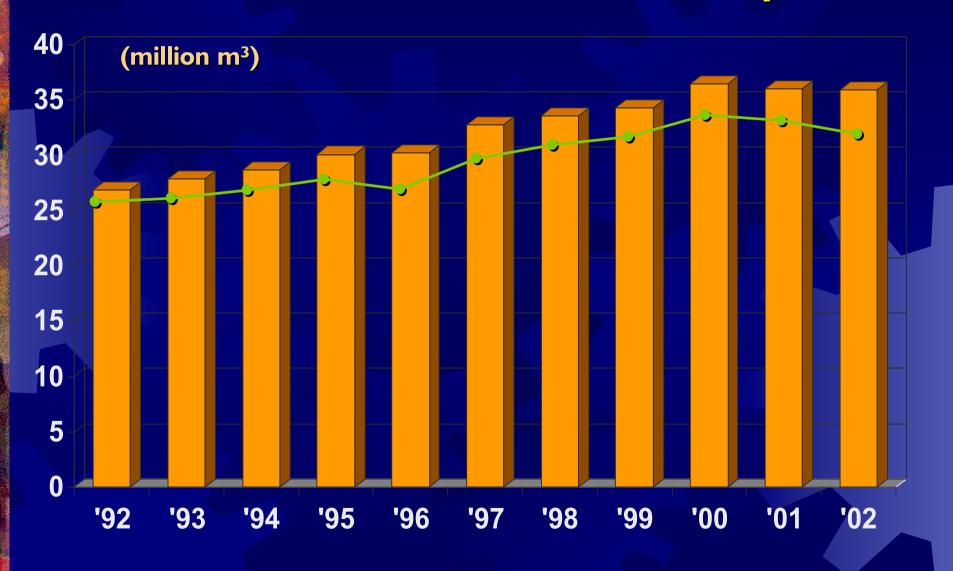
# **Demand/Capacity MDF in Europe** (million m³) demand production capacity 2003\* Source: E.P.F.



### **Demand/Capacity PB in Europe**

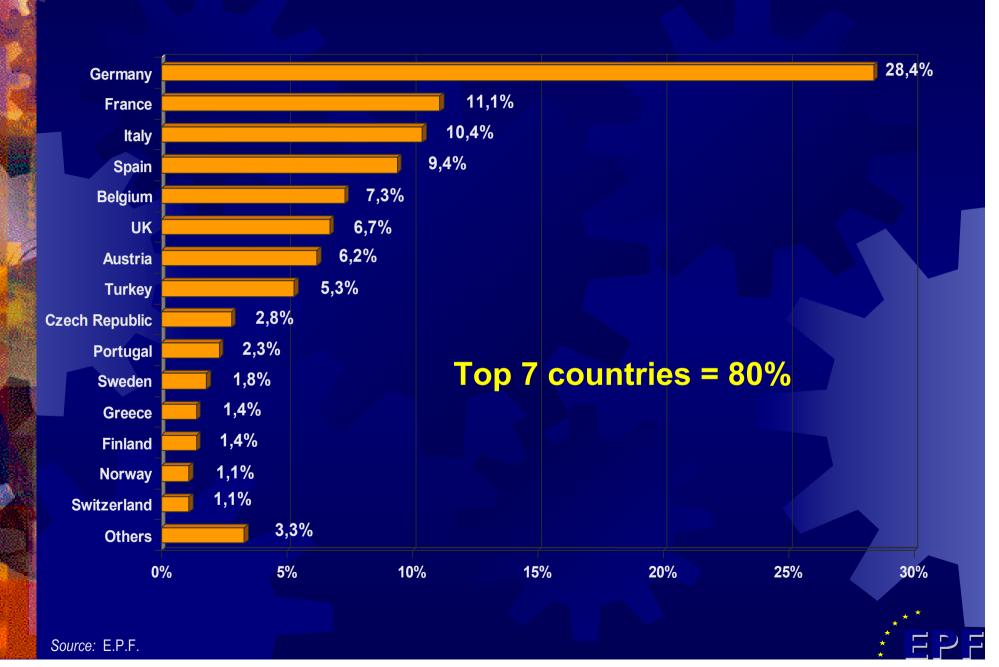


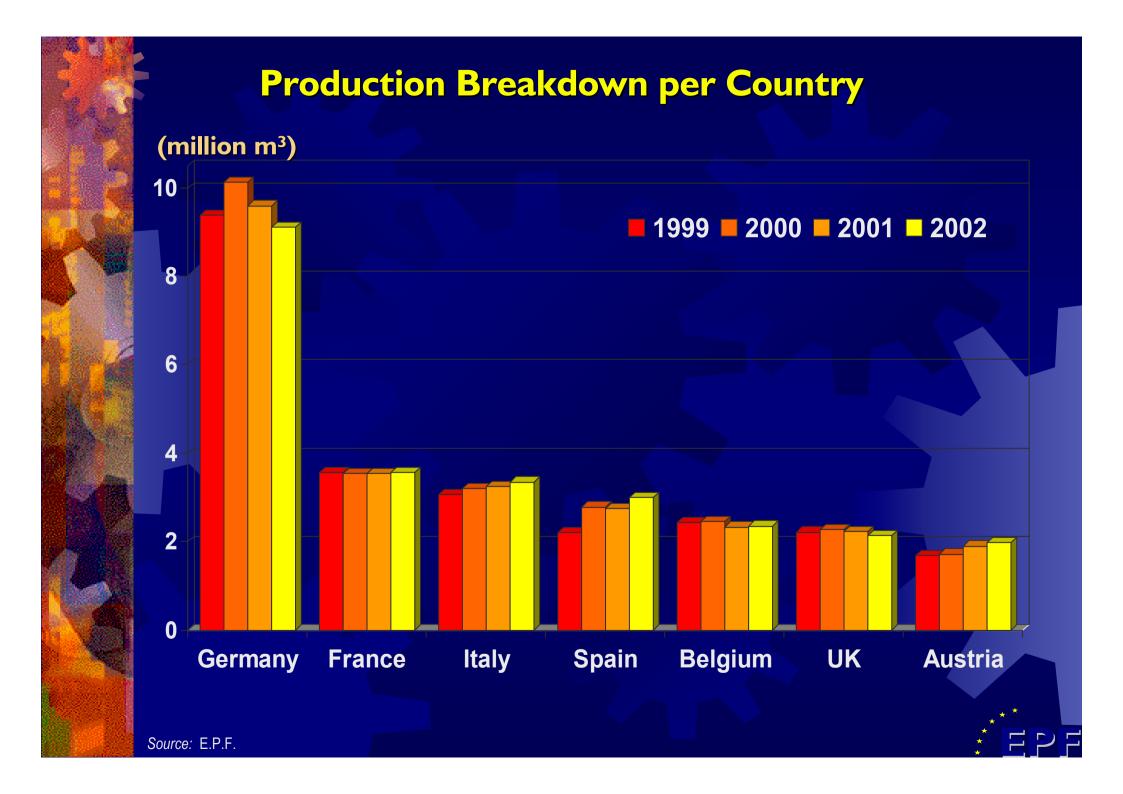
# **Particleboard Production in Europe**

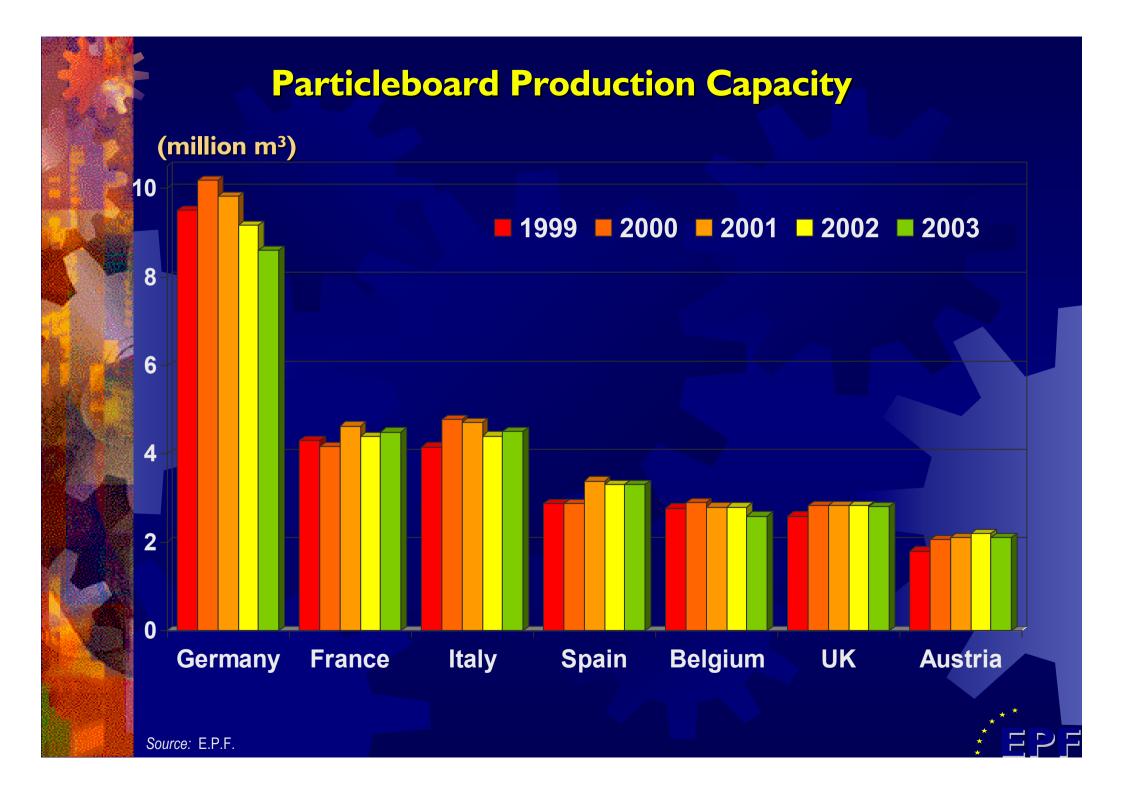


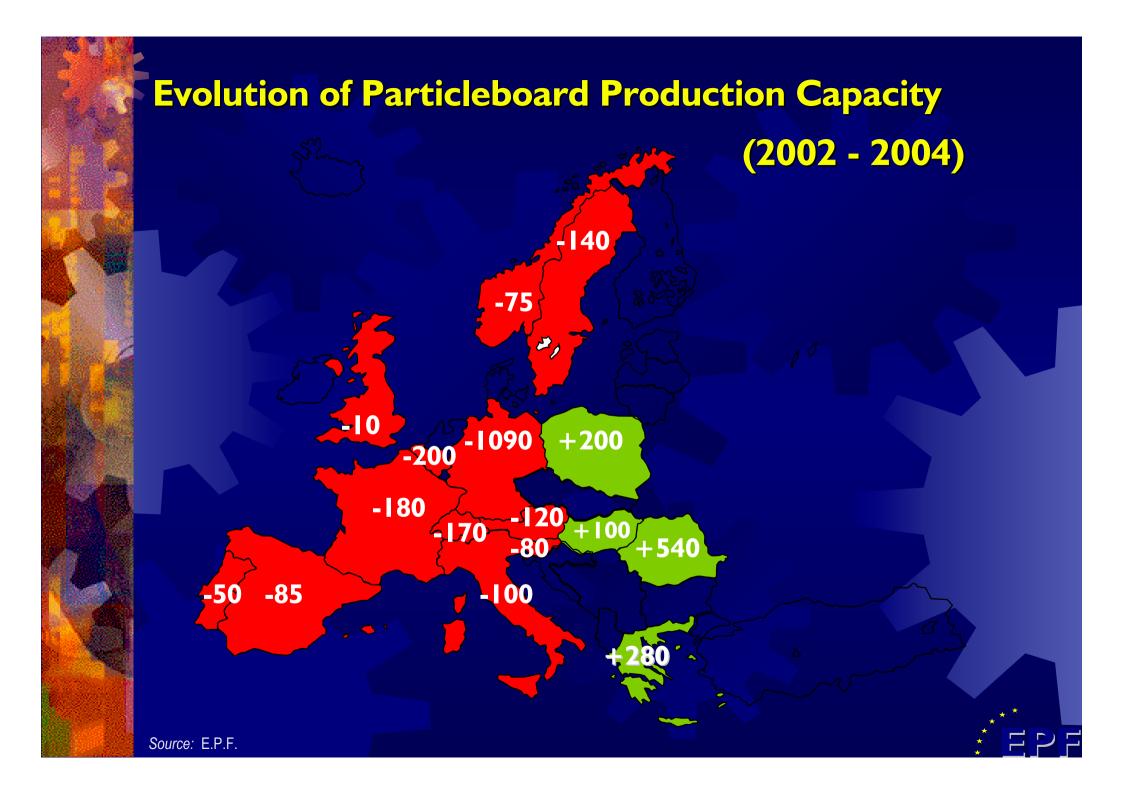
Source: E.P.F.











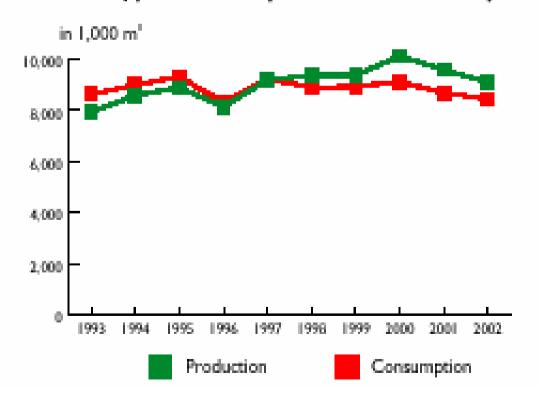
# **Germany 2002**

#### Particleboard industry

Production: 9,104,000 m3

Consumption: 8,455,000 m<sup>3</sup>

#### Evolution of particleboard production and consumption



#### **Main Points**

- Poor economic performance
- Construction sector decline
- Production decline
- Significant export increases
- (+9% at 25% of sales)
- Some plant closures
  - + 1 new investment
- 2004 looking marginally better?

Source: E.P.F

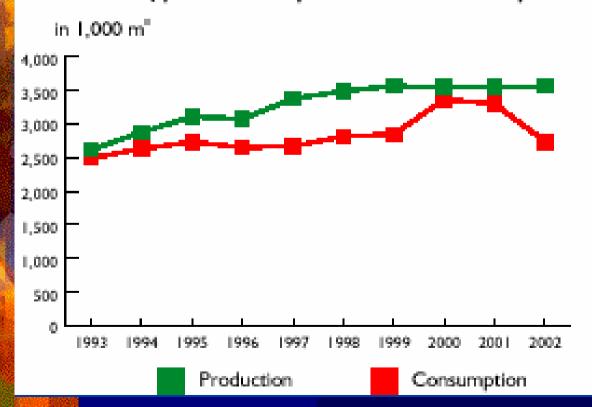
### France 2002

#### Particleboard industry

Production: 3,557,000 m3

Consumption: 2,733,000 m<sup>3</sup>

#### Evolution of particleboard production and consumption



#### **Main Points**

- Low GDP growth
- Large decline in consumption
- Exports increase by 44%
- Housing industry crises and decline in furniture demand
- Some restructuring / closures
- 2004 looking better?

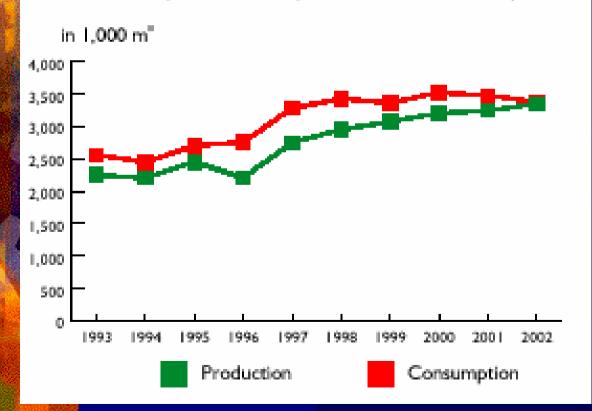
# **Italy 2002**

#### Particleboard industry

Production: 3,350,000 m<sup>3</sup>

Consumption: 3,372,000 m<sup>3</sup>

#### Evolution of particleboard production and consumption



#### **Main Points**

- Poor economic performance
  well below EU average.
- 2004 recovery anticipated.
- Production record in 2002
- Domestic demand –3%
- Significant export increases
- (+33%)
- 1 plant closure
- Production to increase in 2003/04.

Source: E.P.F.

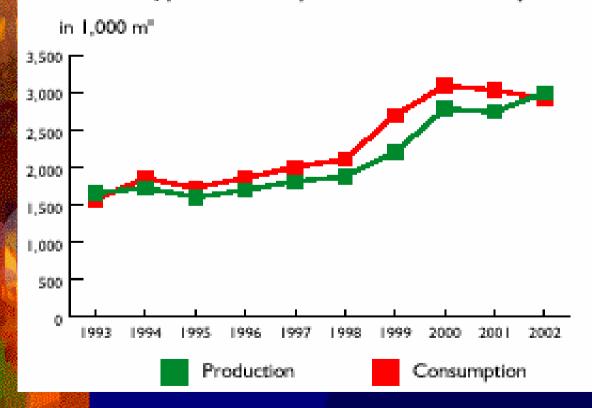
# **Spain 2002**

#### Particleboard industry

Production: 3,003,000 m3

Consumption: 2,915,000 m<sup>3</sup>

#### Evolution of particleboard production and consumption



#### **Main Points**

- Economic performance declining but 2004 will be better.
- 9% particleboard growth in 2002
- Consumption fall by 4%
- Significant export increases (+69% at 13% of sales)
- Some plant closures+ 1 new investment
- US exchange rate is not helping exports of furniture.

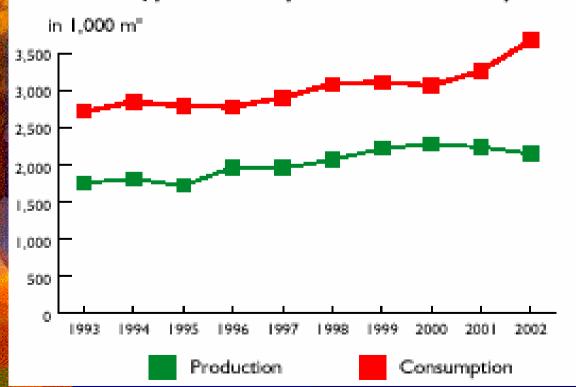
# **United Kingdom 2002**

#### Particleboard industry

Production: 2,146,000 m<sup>3</sup>

Consumption: 3,668,000 m<sup>3</sup>

#### Evolution of particleboard production and consumption



#### **Main Points**

- Improved economic conditions
- Particleboard capacity / consumption increases, production decline.
- GBP / Euro rate....
- Significant import increases
- (+44%)
- 1 plant closure
- Production to decline in 2004

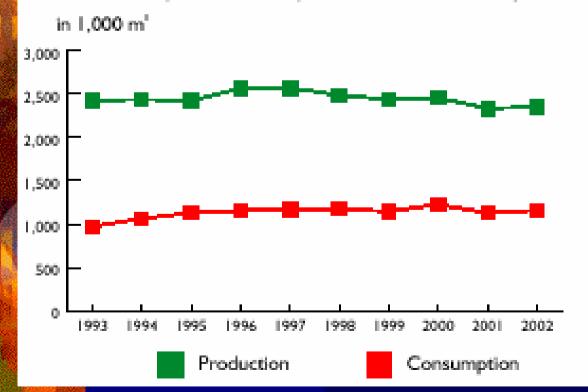
# Belgium 2002

#### Particleboard industry

Production: 2,352,000 m<sup>3</sup>

Consumption: 1,159,000 m<sup>3</sup>

#### Evolution of particleboard production and consumption



#### **Main Points**

- Modest economic performance
- Modest domestic demand increase despite furniture and construction market challenges.
- Exports at 63% of sales.
- Significant export increases (+9% at 25% of sales)
- 1 mill closure (environmental reasons)

Source: E.P.F.

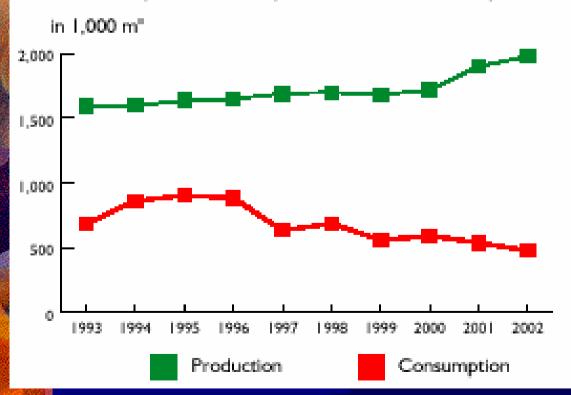
### Austria 2002

#### Particleboard industry

Production: 1,980,000 m<sup>3</sup>

Consumption: 479,000 m<sup>3</sup>

#### Evolution of particleboard production and consumption

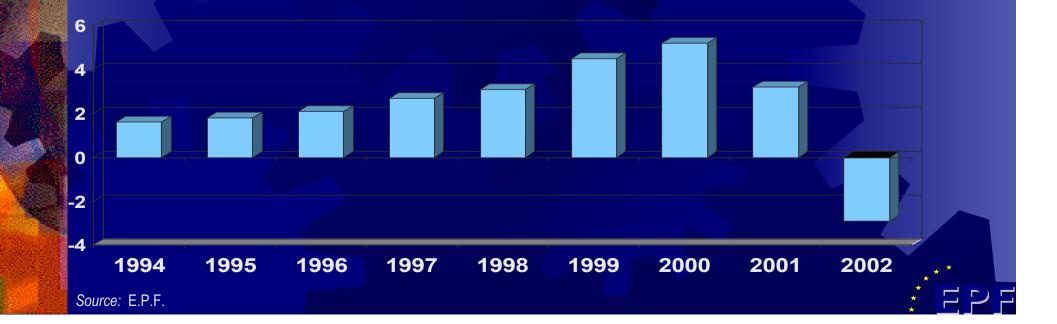


#### **Main Points**

- Poor economic performance
- Fall in domestic consumption by 14%
- Production increasing.
- Significant exports
- (+10% at 87% of sales)
- Some plant closures
  - + 1 new investment
- 2004 looking better ?

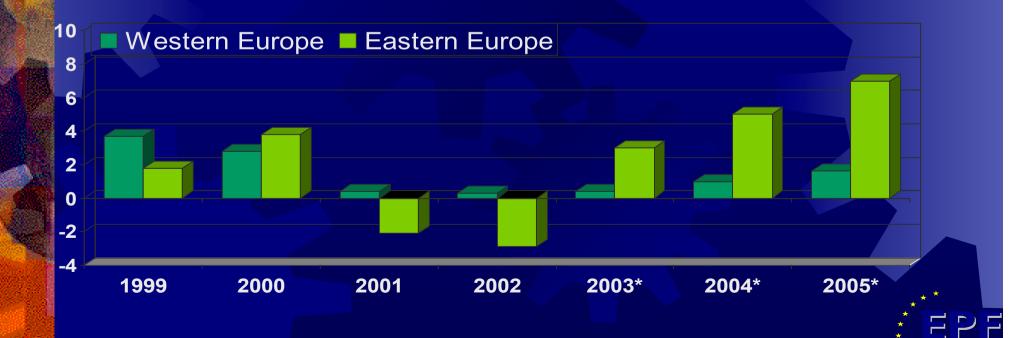
### **Demand Side - Furniture**

- Negative result in production growth: -3% during 2002
- Furniture and construction crisis in Germany
- Improvements only expected after 2003 following construction growth
- Increasing competition non-European countries

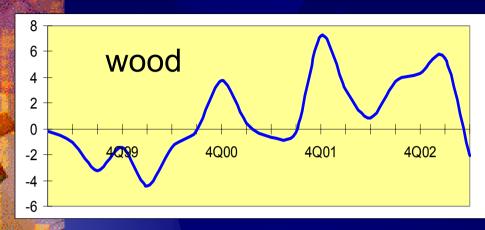


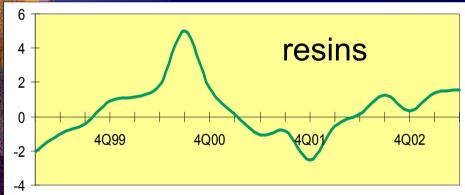
### **Demand Side - Construction**

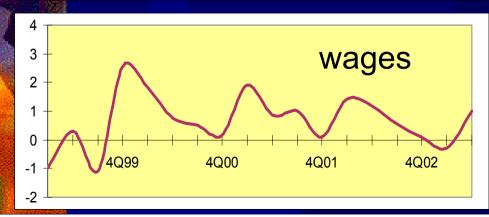
- Western Europe Stagnation phase will continue during 2003, only moderate recovery expected for 2004 and 2005
- Eastern Europe Recession (-3%) in 2002, but recovery in 2003 (+3%) accelerating in 2004 (+5%) & 2005 (+7%)

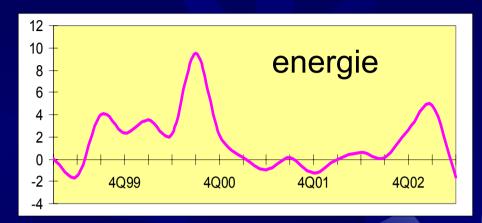


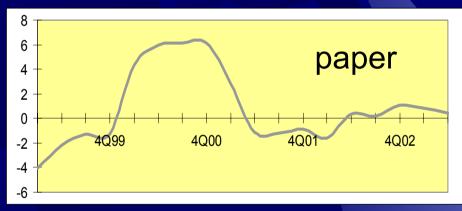
### **Cost Evolution Particleboard**

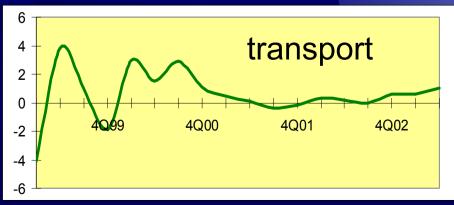




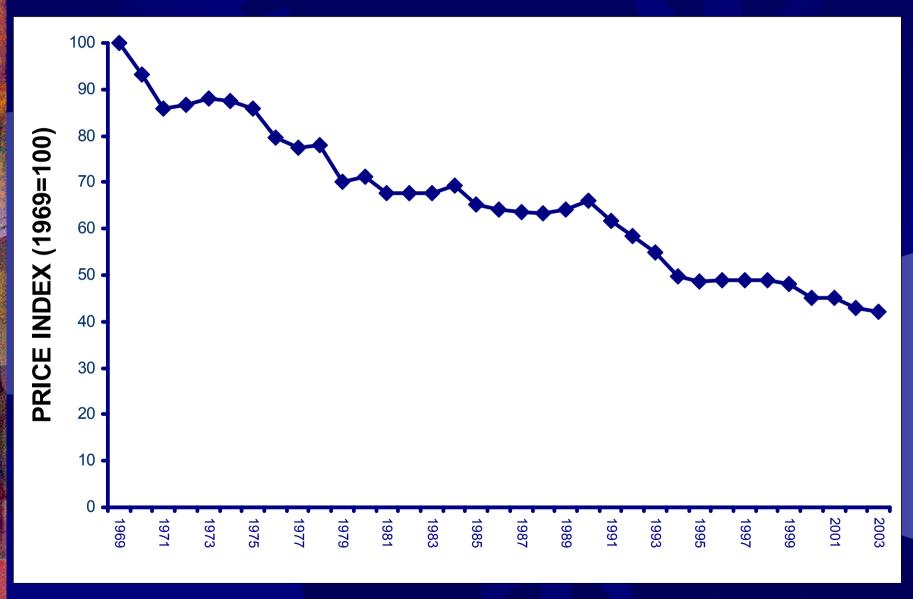








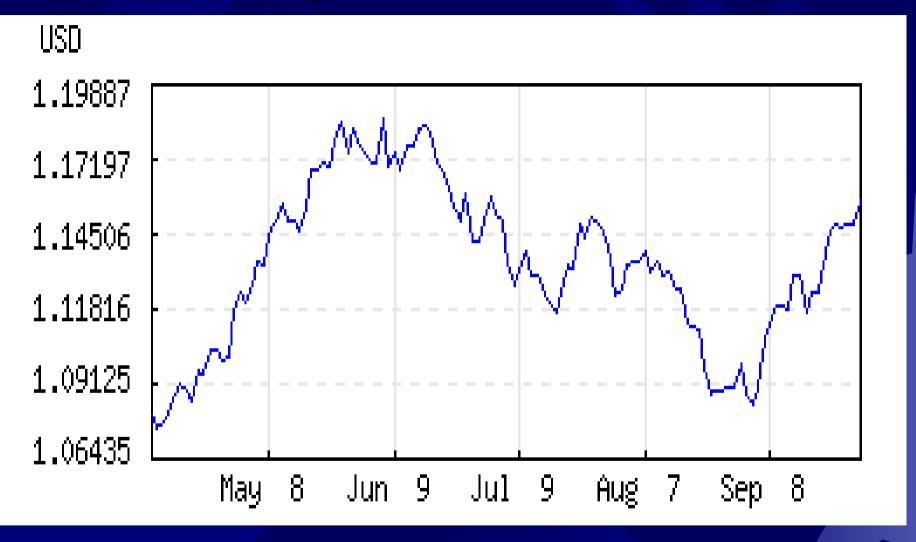
### **Historical Price Index - Particleboard**



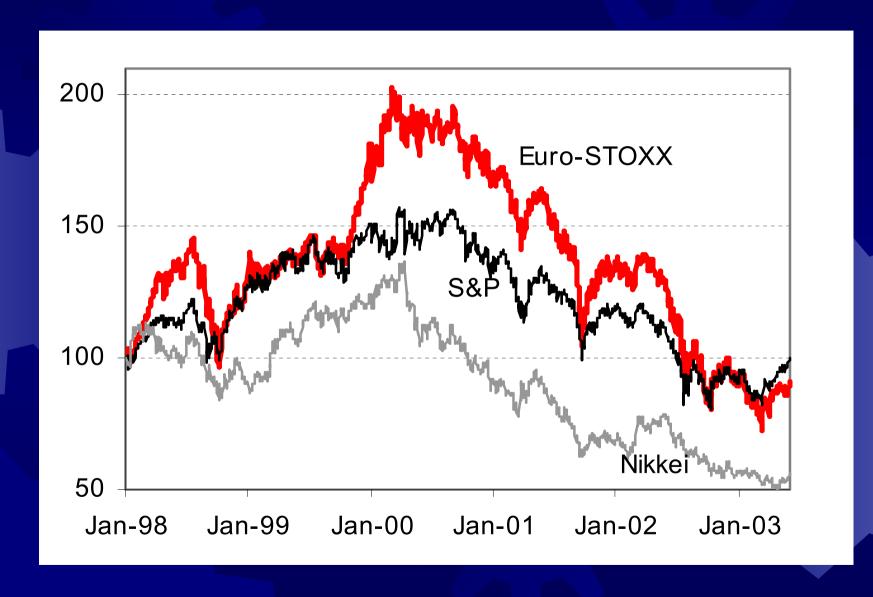
# **Exchange Rate - expectations?**



# **Exchange Rate – 120 Days**



### **Stock Markets – Wealth effect?**



## **Prospects for the Future**

- Particleboard will continue to remain the major panel type in Europe at almost 70%.
- Mature commodity industry with current over capacity (short-term?).
- Particleboard consumption declining since 2000 (-5%).
- Economic recovery deferred until at least 2004?
- European recovery dependant on global recovery ?
- Exchange rate USD versus EUR implications for industry?
- Restructuring of particleboard industry inevitable?
- \* External effects of increasing wood and transport costs.
- Surviving the current crises.